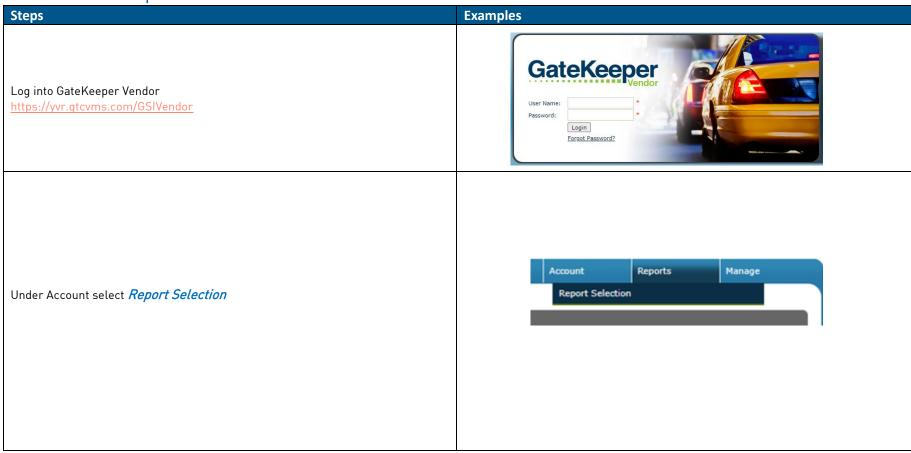
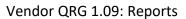


Reports

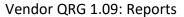
How to Run a Report



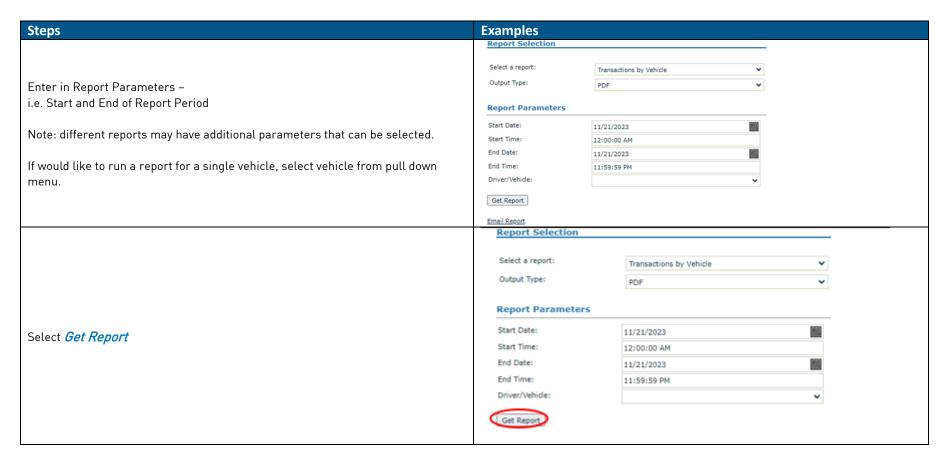





Steps	Examples		
	Report Selection		
	Select a report:	Transactions by Vehicle	v
	Output Type:	PDF	~
	Report Parameters		
	Start Date:	11/21/2023	
Select Report Type (see below for details on report types)	Start Time:	12:00:00 AM	_
	End Date:	11/21/2023	
	End Time:	11:59:59 PM	
	Driver/Vehicle:		~
	Get Report		
	Email Report		п
	Report Selection		
	Select a report:	Transactions by Vehicle	~
	Output Type:	PDF	₩
	Report Parameters		
Select Output Type	Start Date:	11/21/2023	
CSV, Data Feed, Excel, MHTML, PowerPoint, TIFF file, Word or XML file	Start Time:	12:00:00 AM	
	End Date:	11/21/2023	
	End Time:	11:59:59 PM	
	Driver/Vehicle:		~
	Get Report		
	Email Report		1











Steps	Examples
	Report Selection
	Select a report: Transactions by Vehicle
	Output Type: PDF
	Report Parameters
Or to Email Report, click on <i>Email Report</i>	Start Date: 11/21/2023
·	Start Time: 12:00:00 AM
	End Date: 11/21/2023
	End Time: 11:59:59 PM
	Driver/Vehicle:
	Get Report
	Email Report
	1
	Email Report
	Email To: brandi_snow@yvr.ca
If required, edit Email To and Subject	Subject: 187 report ran on 11/21/2023 2:04:36 PM
	☐ CSV (comma delimited) ☐ PowerPoint
Select Output Type	☐ Data Feed ☐ TIFF file
	Output Type: Excel
Select <i>Send</i>	☐ MHTML (web archive) ☐ XML file with report data
	✓ PDF
	Send Cancel



Report Types

leport	Information in Report							
ansactions by Vehicle	Trip details per day per veh	nicle. This report shows who	en a vehicle entered the V	/irtual Hol				
a		Trip details per day per vehicle. This report shows when a vehicle entered the Virtual Holdi						
	Lot, when it was assigned a	Lot, when it was assigned a Bus Bay Zone by the PGT Dispatch staff and then the Vehicle						
	exited the Bus Bay Zone	exited the Bus Bay Zone.						
	YVR: Transactions b	y Vehicle						
	THE SECOND STREET, SAN STREET,							
	Report Range: 10/1/2023 12:00:00 AM to	0 10/31/2023 11:59:59 PM						
		Vehicle: All						
	Vehicle:	VIN:	License Plate:					
	Access ID: Uninitialized	Year: 2020	Make:					
	Vehicle	Date/Time	Plaza					
		10/13/2023 2:50:47 PM	Virtual Holding					
		10/13/2023 2:52:37 PM	ITB 9-15					
		10/13/2023 3:02:03 PM	Virtual Airport Exit					
	Total Transactions for Day: 3							
	Vehicle	Date/Time	Plaza					
		10/24/2023 11:33:27 AM	Virtual Holding					
	- 1 - 1 - 1 - 1 - 1 - 1 - 1 - 1 - 1 - 1	10/24/2023 11:34:27 AM	DTB A-C					
	II .	10/24/2023 11:34:46 AM 10/24/2023 1:42:50 PM	Virtual Airport Exit Virtual Holding					
		10/24/2023 1:44:19 PM	ITB 9-15					
		10/24/2023 1:45:06 PM	ITB 8 & 16					
		10/24/2023 1:45:20 PM	ITB 9-15					
		10/24/2023 1:45:38 PM	ITB 8 & 16					
		10/24/2023 1:46:01 PM	Virtual Free Exit					
	Total Transactions for Day: 9							
	Vehicle	Date/Time	Plaza					
		10/31/2023 2:55:58 PM	Virtual Holding					
		10/31/2023 2:58:13 PM	DTB OF					
	The second secon	10/31/2023 2:58:43 PM	Virtual Airport Exit					
	Total Transactions for Day: 3							
	Total Transactions for Vehicle: 15							
	Vehicle:	VIN:	License Plate:					
	Access ID: Uninitialized	Year: 2017	Make:					
	Vehicle	Date/Time	Plaza					
	Venicio	10/31/2023 2:56:18 PM	Virtual Holding					
		10/31/2023 2:58:19 PM	ITB 9-15					
		10/31/2023 2:58:55 PM	Virtual Airport Exit					
	Total Transactions for Day: 3	forforces and construction of the construction						
	Total Transactions for Vehicle: 3	.(1)						
	Total Hallactions for Fellicle. 9							



	Information i	n Report						
rip Charges Detail		each Trip and ass	ociated Trip Fee	bv vehicle.				
3		harges Detail		- ,				
	TVK. TIIP C	ilaiges Detail						
	Report Range: 10/1/20	23 12:00:00 AM to 11/21/20	23 11:59:59 PM					
	Facility: All							
	Vehicle: All Show \$0 Value Trips?	Voc						
		Vehicle:						
	Facility	Trip Start	Trip End		Tri	p Cost		
	Vancouver International Airport	10/13/2023 3:02:03 PM	10/13/2023 3:02:03 PM			\$45.20		
	Vancouver International	10/24/2023 11:34:46 AM	10/24/2023 11:34:46 AM			\$45.20		
	Airport Vancouver International	10/24/2023 1:46:01 PM	10/24/2023 1:46:01 PM			\$0.00		
	Airport Vancouver International	10/31/2023 2:58:43 PM	10/31/2023 2:58:43 PM					
	Airport Driver/Vehicle Total:	10/01/2020 2.00.40 PM	Trips: 4					
	Vehicle:							
	Facility Vancouver International	Trip Start	Trip End		Tri	p Cost		
	Airport	10/31/2023 2:58:55 PM	10/31/2023 2:58:55 PM					
	Driver/Vehicle Total:		Trips: 1					
	Note: if "Show \$	60 Value Trips?" is	not selected in t	he Report f	Parameters th	nese will not s		
		Note: if "Show \$0 Value Trips?" is not selected in the Report Parameters these wil						
	in the report.							
Trin Chargos Summary	in the report.	ns and Total Trin	Food by Data and	Vohiclo				
Trip Charges Summary	·	ps and Total Trip	Fees by Date and	Vehicle.				
Trip Charges Summary	Summarizes Tri		,	Vehicle.				
Trip Charges Summary	Summarizes Tri		,	Vehicle.				
Trip Charges Summary	Summarizes Tri	ps and Total Trip	,	Vehicle.				
Trip Charges Summary	Summarizes Tri		,	Vehicle.				
Trip Charges Summary	Summarizes Trip (nmary	Vehicle.				
Trip Charges Summary	YVR: Trip (Report Range: 10/1/ Vehicle: All	Charges Sun	nmary	Vehicle.				
rip Charges Summary	YVR: Trip (Charges Sun	nmary	Vehicle.		\$45.20 \$45.20 \$0.00 \$45.20 135.60 0 Cost \$45.20 \$45.20 Net Trip Cost \$45.20 \$45.20 \$45.20		
rip Charges Summary	YVR: Trip (Report Range: 10/1/ Vehicle: All	Charges Sun	nmary 21/2023 11:59:59 PM	Trip Cost	Adjustments	Net Trip Cost		
rip Charges Summary	Summarizes Tri YVR: Trip (Report Range: 10/1/ Vehicle: All Show \$0 Value Trip	Charges Sun	Trip Date	Trip Cost \$45.20	\$0.00	Net Trip Cost \$45.20		
rip Charges Summary	Summarizes Tri YVR: Trip (Report Range: 10/1/ Vehicle: All Show \$0 Value Trip	Charges Sun	Trip Date 10/13/2023 10/24/2023	Trip Cost \$45.20 \$45.20	\$0.00 \$0.00	Net Trip Cost \$45.20 \$45.20		
rip Charges Summary	Summarizes Tri YVR: Trip (Report Range: 10/1/ Vehicle: All Show \$0 Value Trip	Charges Sun	Trip Date 10/13/2023 10/24/2023 10/31/2023	Trip Cost \$45.20 \$45.20 \$45.20	\$0.00 \$0.00 \$0.00	Net Trip Cost \$45.20 \$45.20 \$45.20		
rip Charges Summary	Summarizes Tri YVR: Trip (Report Range: 10/1/ Vehicle: All Show \$0 Value Trip	Charges Sun	Trip Date 10/13/2023 10/24/2023	Trip Cost \$45.20 \$45.20	\$0.00 \$0.00	Net Trip Cost \$45.20 \$45.20		
rip Charges Summary	Summarizes Tri YVR: Trip (Report Range: 10/1/ Vehicle: All Show \$0 Value Trip	Charges Sun	Trip Date 10/13/2023 10/31/2023 10/31/2023	Trip Cost \$45.20 \$45.20 \$45.20 \$45.20 \$45.20	\$0.00 \$0.00 \$0.00 \$0.00	Net Trip Cost \$45.20 \$45.20 \$45.20 \$45.20 \$45.20		
rip Charges Summary	Summarizes Tri YVR: Trip (Report Range: 10/1/ Vehicle: All Show \$0 Value Trip	Charges Sun	Trip Date 10/13/2023 10/24/2023 10/31/2023 10/13/2023 10/13/2023	Trip Cost \$45.20 \$45.20 \$45.20 \$45.20 \$45.20 \$45.20	\$0.00 \$0.00 \$0.00 \$0.00 \$0.00	Net Trip Cost \$45.20 \$45.20 \$45.20 \$45.20 \$45.20 \$45.20		
rip Charges Summary	Summarizes Tri YVR: Trip (Report Range: 10/1/ Vehicle: All Show \$0 Value Trip	Charges Sun	Trip Date 10/13/2023 10/13/2023 10/13/2023 10/13/2023 10/13/2023 10/13/2023	Trip Cost \$45.20 \$45.20 \$45.20 \$45.20 \$45.20 \$135.60 \$45.20 \$45.20 \$45.20	\$0.00 \$0.00 \$0.00 \$0.00 \$0.00 \$0.00 \$0.00 \$0.00	Net Trip Cost \$45.20 \$45.20 \$45.20 \$45.20 \$45.20 \$45.20 \$45.20 \$45.20 \$45.20		
rip Charges Summary	Summarizes Tri YVR: Trip (Report Range: 10/1/ Vehicle: All Show \$0 Value Trip	Charges Sun	Trip Date 10/13/2023 10/24/2023 10/31/2023 10/13/2023 10/13/2023 10/13/2023 10/13/2023 10/13/2023 10/13/2023 10/13/2023 10/13/2023	Trip Cost \$45.20 \$45.20 \$45.20 \$45.20 \$45.20 \$135.60 \$45.20 \$45.20 \$0.00	\$0.00 \$0.00 \$0.00 \$0.00 \$0.00 \$0.00 \$0.00 \$0.00 \$0.00	Net Trip Cost \$45.20 \$45.20 \$45.20 \$45.20 \$45.20 \$45.20 \$45.20 \$45.20 \$45.20 \$0.00		
rip Charges Summary	Summarizes Tri YVR: Trip (Report Range: 10/1/ Vehicle: All Show \$0 Value Trip	Charges Sun	Trip Date 10/13/2023 10/24/2023 10/31/2023 10/31/2023 10/13/2023 10/13/2023 10/12/2023 10/13/2023 10/13/2023	Trip Cost \$45.20 \$45.20 \$45.20 \$45.20 \$45.20 \$135.60 \$45.20 \$45.20 \$45.20 \$45.20 \$45.20 \$45.20	\$0.00 \$0.00 \$0.00 \$0.00 \$0.00 \$0.00 \$0.00 \$0.00 \$0.00 \$0.00	Net Trip Cost \$45.20 \$45.20 \$45.20 \$45.20 \$45.20 \$45.20 \$45.20 \$45.20 \$45.20 \$0.00 \$90.40		
rip Charges Summary	Summarizes Tri YVR: Trip (Report Range: 10/1/ Vehicle: All Show \$0 Value Trip	Charges Sun	Trip Date 10/13/2023 10/24/2023 10/31/2023 10/13/2023 10/13/2023 10/13/2023 10/13/2023 10/13/2023 10/13/2023 10/13/2023 10/13/2023	Trip Cost \$45.20 \$45.20 \$45.20 \$45.20 \$45.20 \$135.60 \$45.20 \$45.20 \$0.00	\$0.00 \$0.00 \$0.00 \$0.00 \$0.00 \$0.00 \$0.00 \$0.00 \$0.00	Net Trip Cost \$45.20 \$45.20 \$45.20 \$45.20 \$45.20 \$45.20 \$45.20 \$45.20 \$45.20 \$0.00		
rip Charges Summary	Summarizes Tri YVR: Trip (Report Range: 10/1/ Vehicle: All Show \$0 Value Trip	Charges Sun	Trip Date 10/13/2023 10/24/2023 10/31/2023 10/31/2023 10/13/2023 10/13/2023 10/12/2023 10/13/2023 10/13/2023	Trip Cost \$45.20 \$45.20 \$45.20 \$45.20 \$45.20 \$135.60 \$45.20 \$45.20 \$45.20 \$45.20 \$45.20 \$45.20	\$0.00 \$0.00 \$0.00 \$0.00 \$0.00 \$0.00 \$0.00 \$0.00 \$0.00 \$0.00	Net Trip Cost \$45.20 \$45.20 \$45.20 \$45.20 \$45.20 \$45.20 \$45.20 \$45.20 \$45.20 \$0.00 \$90.40		



Report	Information in Report								
Trip Detail Total Charges By Driver/Vehicle	Summarizes Fees per vehicle for the Period (includes any dwell charges) – <i>Not used at this time.</i>								
	YVR: Trip Detail Total Charges By Driver/Vehicle Report Range: 10/1/2023 12:00:00 AM to 11/21/2023 11:59:59 PM Show \$0 Value Trips? Yes								
	Account:			А	ccount ID:				
	Vehicle		Trips	Fixed	Dwell			Trip Credit	Total Charge
	venicle		1rips	\$135.60	\$0.00			\$0.00	\$135.6
			1	\$45.20	\$0.00			\$0.00	\$45.2
			1	\$45.20	\$0.00			\$0.00	\$45.
			3	\$135.60	\$0.00			\$0.00	\$135.
			3	\$90.40 \$90.40	\$0.00 \$0.00			\$0.00 \$0.00	\$90. \$90.
			1	\$45.20	\$0.00			\$0.00	\$45
		Account Total:	15	\$587.60	\$0.00			\$0.00	\$587
rip Detail Total Charges By Driver/Vehicle - Acc	Summarizes Fees pe Not used at this time.					·			ees) –
Trip Detail Total Charges By Driver/Vehicle - Acc	•	Total Ch	narge	es By		·			ees) –
rip Detail Total Charges By Driver/Vehicle - Acc	YVR: Trip Detail Report Range: 10/1/2023 12:00	Total Ch	narge	es By	Drive	·			ees) –
rip Detail Total Charges By Driver/Vehicle - Acc	YVR: Trip Detail Report Range: 10/1/2023 12:00 Show \$0 Value Trips? Yes	Total Ch	narge	es By 59:59 PM Trip Fee	Drive	Count ID:	le - Acc	Total	ees) –
ip Detail Total Charges By Driver/Vehicle - Acc	YVR: Trip Detail Report Range: 10/1/2023 12:00 Show \$0 Value Trips? Yes Account:	Total Ch	narge	es By 59:59 PM Trip Fee \$45:20	Dwell Fee	Count ID:	Trip Credit	Total \$45.20	ees) –
ip Detail Total Charges By Driver/Vehicle - Acc	YVR: Trip Detail Report Range: 10/1/2023 12:00 Show \$0 Value Trips? Yes Account:	Total Ch	narge	es By 59:59 PM Trip Fee \$45:20 \$45:20	Dwell Fee \$0.00 \$0.00	Count ID: Other Fee \$0.00	Trip Credit	Total \$45.20 \$45.20	ees) –
ip Detail Total Charges By Driver/Vehicle - Acc	YVR: Trip Detail Report Range: 10/1/2023 12:00 Show \$0 Value Trips? Yes Account:	Total Ch	narge	ES By 59:59 PM Trip Fee \$45.20 \$45.20 \$0.00	Dwell Fee \$0.00 \$0.00 \$0.00	Account ID: Other Fee \$0.00 \$0.00 \$0.00	Trip Credit \$0.00 \$0.00 \$0.00	Total \$45.20 \$45.20 \$5.20 \$0.00	ees) –
ip Detail Total Charges By Driver/Vehicle - Acc	YVR: Trip Detail Report Range: 10/1/2023 12:00 Show \$0 Value Trips? Yes Account:	Total Ch	narge	PS By Trip Fee \$45.20 \$45.20 \$45.20 \$45.20 \$45.20	Dwell Fee \$0.00 \$0.00 \$0.00 \$0.00	**Ccount ID: Other Fee \$0.00 \$0.00 \$0.00 \$0.00	Trip Credit \$0.00 \$0.00 \$0.00 \$0.00	Total \$45.20 \$45.20 \$0.00 \$45.20	ees) –
ip Detail Total Charges By Driver/Vehicle - Acc	YVR: Trip Detail Report Range: 10/1/2023 12:00 Show \$0 Value Trips? Yes Account:	Total Ch	narge 2023 11:5	ES By 59:59 PM Trip Fee \$45.20 \$45.20 \$0.00	Dwell Fee \$0.00 \$0.00 \$0.00	Account ID: Other Fee \$0.00 \$0.00 \$0.00	Trip Credit \$0.00 \$0.00 \$0.00	Total \$45.20 \$45.20 \$5.20 \$0.00	ees) –
ip Detail Total Charges By Driver/Vehicle - Acc	YVR: Trip Detail Report Range: 10/1/2023 12:00 Show \$0 Value Trips? Yes Account:	Total Ch	narge 2023 11:5	Prip Fee \$45.20 \$0.00 \$45.20 \$45.20 \$45.20 \$45.20	Dwell Fee \$0.00 \$0.00 \$0.00 \$0.00 \$0.00	Count ID: Other Fee \$0.00 \$0.00 \$0.00 \$0.00	Trip Credit \$0.00 \$0.00 \$0.00 \$0.00 \$0.00	Total \$45.20 \$45.20 \$0.00 \$45.20 \$45.20	ees) –
ip Detail Total Charges By Driver/Vehicle - Acc	YVR: Trip Detail Report Range: 10/1/2023 12:00 Show \$0 Value Trips? Yes Account:	Total Ch	1 1 1 1 1 1 1 1 1 1 1 1 1 1 1 1 1 1 1	Trip Fee \$45.20 \$0.00 \$45.20 \$45.20 \$45.20 \$45.20 \$45.20 \$45.20 \$45.20 \$45.20 \$45.20 \$45.20 \$45.20	Dwell Fee \$0.00 \$0.00 \$0.00 \$0.00 \$0.00 \$0.00 \$0.00 \$0.00 \$0.00	Count ID: Other Fee \$0.00 \$0.00 \$0.00 \$0.00 \$0.00 \$0.00 \$0.00 \$0.00	Trip Credit \$0.00 \$0.00 \$0.00 \$0.00 \$0.00 \$0.00 \$0.00 \$0.00 \$0.00 \$0.00	Total \$45.20 \$45.20 \$0.00 \$45.20 \$45.20 \$45.20 \$45.20	ees) -
rip Detail Total Charges By Driver/Vehicle - Acc	YVR: Trip Detail Report Range: 10/1/2023 12:00 Show \$0 Value Trips? Yes Account:	Total Ch	1 1 1 1 1 1 1 1 1 1 1 1 1 1 1 1 1 1 1	59:59 PM Trip Fee \$45:20 \$45:20 \$45:20 \$45:20 \$45:20 \$45:20 \$45:20 \$45:20 \$45:20 \$45:20 \$45:20 \$45:20	Drivel Dwell Fee	Count ID: Other Fee \$0.00 \$0.00 \$0.00 \$0.00 \$0.00 \$0.00 \$0.00 \$0.00 \$0.00 \$0.00	Trip Credit \$0.00 \$0.00 \$0.00 \$0.00 \$0.00 \$0.00 \$0.00 \$0.00 \$0.00 \$0.00 \$0.00 \$0.00	Total \$45.20 \$45.20 \$0.00 \$45.20 \$45.20 \$45.20 \$45.20 \$45.20 \$45.20	ees) -
rip Detail Total Charges By Driver/Vehicle - Acc	YVR: Trip Detail Report Range: 10/1/2023 12:00 Show \$0 Value Trips? Yes Account:	Total Ch	1 1 1 1 1 1 1 1 1 1 1 1 1 1 1 1 1 1 1	77:pFee \$45.20 \$45.20 \$45.20 \$45.20 \$45.20 \$45.20 \$45.20 \$45.20 \$45.20 \$45.20 \$45.20 \$45.20 \$45.20 \$45.20 \$45.20 \$45.20 \$45.20 \$45.20 \$45.20 \$45.20	Dwell Fee \$0.00 \$0.00 \$0.00 \$0.00 \$0.00 \$0.00 \$0.00 \$0.00 \$0.00 \$0.00 \$0.00 \$0.00	Other Fee \$0.00 \$0.00 \$0.00 \$0.00 \$0.00 \$0.00 \$0.00 \$0.00 \$0.00 \$0.00 \$0.00	Trip Credit \$0.00 \$0.00 \$0.00 \$0.00 \$0.00 \$0.00 \$0.00 \$0.00 \$0.00 \$0.00 \$0.00 \$0.00 \$0.00	Total \$45.20 \$45.20 \$45.20 \$45.20 \$45.20 \$45.20 \$45.20 \$45.20 \$45.20 \$45.20	ees) -
rip Detail Total Charges By Driver/Vehicle - Acc	YVR: Trip Detail Report Range: 10/1/2023 12:00 Show \$0 Value Trips? Yes Account:	Total Ch	12023 11:5	Trip Fee \$45.20 \$0.00 \$45.20 \$45.20 \$45.20 \$45.20 \$45.20 \$45.20 \$45.20 \$45.20 \$45.20 \$45.20 \$45.20 \$45.20 \$45.20 \$45.20	Dwell Fee \$0.00 \$0.00 \$0.00 \$0.00 \$0.00 \$0.00 \$0.00 \$0.00 \$0.00 \$0.00 \$0.00 \$0.00 \$0.00 \$0.00	Count ID: Other Fee \$0.00 \$0.00 \$0.00 \$0.00 \$0.00 \$0.00 \$0.00 \$0.00 \$0.00 \$0.00 \$0.00 \$0.00	Trip Credit \$0.00 \$0.00 \$0.00 \$0.00 \$0.00 \$0.00 \$0.00 \$0.00 \$0.00 \$0.00 \$0.00 \$0.00 \$0.00 \$0.00	Total \$45.20 \$45.20 \$0.00 \$45.20 \$45.20 \$45.20 \$45.20 \$45.20 \$45.20 \$45.20	ees) -
rip Detail Total Charges By Driver/Vehicle - Acc	YVR: Trip Detail Report Range: 10/1/2023 12:00 Show \$0 Value Trips? Yes Account:	Total Ch	1 1 1 1 1 1 1 1 1 1 1 1 1 1 1 1 1 1 1	59:59 PM Trip Fee \$45:20 \$45:20 \$45:20 \$45:20 \$45:20 \$45:20 \$45:20 \$45:20 \$45:20 \$45:20 \$45:20 \$45:20 \$45:20 \$45:20 \$45:20 \$45:20 \$45:20 \$45:20 \$45:20 \$45:20	Drivel Dwell Fee	Count ID: Other Fee \$0.00 \$0.00 \$0.00 \$0.00 \$0.00 \$0.00 \$0.00 \$0.00 \$0.00 \$0.00 \$0.00 \$0.00 \$0.00 \$0.00 \$0.00	Trip Credit \$0.00 \$0.00 \$0.00 \$0.00 \$0.00 \$0.00 \$0.00 \$0.00 \$0.00 \$0.00 \$0.00 \$0.00 \$0.00 \$0.00 \$0.00	Total \$45.20 \$45.20 \$0.00 \$45.20 \$45.20 \$45.20 \$45.20 \$45.20 \$45.20 \$45.20 \$45.20 \$45.20 \$45.20 \$45.20	ees) -
rip Detail Total Charges By Driver/Vehicle - Acc	YVR: Trip Detail Report Range: 10/1/2023 12:00 Show \$0 Value Trips? Yes Account:	Total Ch	Trip 1 1 1 1 1 1 1 1 1 1 1 1 1 1 1 1 1 1 1	Trip Fee \$45.20 \$45.20 \$45.20 \$45.20 \$45.20 \$45.20 \$45.20 \$45.20 \$45.20 \$45.20 \$45.20 \$45.20 \$45.20 \$45.20 \$45.20 \$45.20 \$45.20 \$45.20 \$45.20 \$45.20 \$45.20 \$45.20 \$45.20 \$45.20 \$45.20 \$45.20 \$45.20 \$45.20 \$45.20 \$45.20 \$45.20 \$45.20 \$45.20 \$45.20 \$45.20 \$45.20 \$45.20 \$45.20 \$45.20 \$45.20 \$45.20 \$45.20 \$45.20 \$45.20 \$45.20 \$45.20 \$45.20 \$45.20 \$45.20 \$45.20 \$45.20 \$45.20 \$45.20 \$45.20 \$45.20 \$45.20 \$45.20 \$45.20 \$45.20 \$45.20 \$45.20 \$45.20 \$45.20 \$45.20 \$45.20 \$45.20 \$45.20 \$45.20 \$45.20 \$45.20 \$45.20 \$45.20 \$45.20 \$45.20 \$45.20 \$45.20 \$45.20 \$45.20 \$45.20 \$45.20 \$45.20 \$45.20 \$45.20 \$45.20 \$45.20 \$45.20 \$45.20 \$45.20 \$45.20 \$45.20 \$45.20 \$45.20 \$45.20 \$45.20 \$45.20 \$45.20 \$45.20 \$45.20 \$45.20 \$45.20 \$45.20 \$45.20 \$45.20 \$45.20 \$45.20 \$45.20 \$45.20 \$45.20 \$45.20 \$45.20 \$45.20 \$45.20 \$45.20 \$45.20 \$45.20 \$45.20 \$45.20 \$45.20 \$45.20 \$45.20 \$45.20 \$45.20 \$45.20 \$45.20 \$45.20 \$45.20 \$45.20 \$45.20 \$45.20 \$45.20 \$45.20 \$45.20 \$45.20 \$45.20 \$45.20 \$45.20 \$45.20 \$45.20 \$45.20 \$45.20 \$45.20 \$45.20 \$45.20 \$45.20 \$45.20 \$45.20 \$45.20 \$45.20 \$45.20 \$45.20 \$45.20 \$45.20 \$45.20 \$45.20 \$45.20 \$45.20 \$45.20 \$45.20 \$45.20 \$45.20 \$45.20 \$45.20 \$45.20 \$45.20 \$45.20 \$45.20 \$45.20 \$45.20 \$45.20 \$45.20 \$45.20 \$45.20 \$45.20 \$45.20 \$45.20 \$45.20 \$45.20 \$45.20 \$45.20 \$45.20 \$45.20 \$45.20 \$45.20 \$45.20 \$45.20 \$45.20 \$45.20 \$45.20 \$45.20 \$45.20 \$45.20 \$45.20 \$45.20 \$45.20 \$45.20 \$45.20 \$45.20 \$45.20 \$45.20 \$45.20 \$45.20 \$45.20 \$45.20 \$45.20 \$45.20 \$45.20 \$45.20 \$45.20 \$45.20 \$45.20 \$45.20 \$45.20 \$45.20 \$45.20 \$45.20 \$45.20 \$45.20 \$45.20 \$45.20 \$45.20 \$45.20 \$45.20 \$45.20 \$45.20 \$45.20 \$45.20 \$45.20 \$45.20 \$45.20 \$45.20 \$45.20 \$45.20 \$45.20 \$45.20 \$45.20 \$45.20 \$45.20 \$45.20 \$45.20 \$45.20 \$45.20 \$45.20 \$45.20 \$45.20 \$45.20 \$45.20 \$45.20 \$45.20 \$45.20 \$45.20 \$45.20 \$45.20 \$45.20 \$45.20 \$45.20 \$45.20 \$45.20 \$45.20 \$45.20 \$45.20 \$45.20 \$45.20 \$45.20 \$45.20 \$45.20 \$45.20 \$45.20 \$45.20 \$45.20 \$45.20 \$45.20 \$45.20 \$45.20 \$45.20 \$45.20 \$45.20 \$45.20 \$45.20 \$45.20 \$45.20 \$45.20 \$45.20 \$45.20 \$45.20 \$45.20 \$45.20 \$45.20 \$45.20 \$45.20 \$45.20 \$45.20	Dwell Fee \$0.00 \$0.00 \$0.00 \$0.00 \$0.00 \$0.00 \$0.00 \$0.00 \$0.00 \$0.00 \$0.00 \$0.00 \$0.00 \$0.00 \$0.00 \$0.00	Other Fee \$0.00 \$0.00 \$0.00 \$0.00 \$0.00 \$0.00 \$0.00 \$0.00 \$0.00 \$0.00 \$0.00 \$0.00 \$0.00 \$0.00 \$0.00 \$0.00 \$0.00	Trip Credit \$0.00 \$0.00 \$0.00 \$0.00 \$0.00 \$0.00 \$0.00 \$0.00 \$0.00 \$0.00 \$0.00 \$0.00 \$0.00 \$0.00 \$0.00 \$0.00 \$0.00	Total \$45.20 \$45.20 \$45.20 \$45.20 \$45.20 \$45.20 \$45.20 \$45.20 \$45.20 \$45.20 \$45.20 \$45.20	ees) -
rip Detail Total Charges By Driver/Vehicle - Acc	YVR: Trip Detail Report Range: 10/1/2023 12:00 Show \$0 Value Trips? Yes Account:	Total Ch	12023 11:5	59:59 PM Trip Fee \$45:20 \$45:20 \$45:20 \$45:20 \$45:20 \$45:20 \$45:20 \$45:20 \$45:20 \$45:20 \$45:20 \$45:20 \$45:20 \$45:20 \$45:20 \$45:20 \$45:20 \$45:20 \$45:20 \$45:20	Drivel Dwell Fee	Count ID: Other Fee \$0.00 \$0.00 \$0.00 \$0.00 \$0.00 \$0.00 \$0.00 \$0.00 \$0.00 \$0.00 \$0.00 \$0.00 \$0.00 \$0.00 \$0.00	Trip Credit \$0.00 \$0.00 \$0.00 \$0.00 \$0.00 \$0.00 \$0.00 \$0.00 \$0.00 \$0.00 \$0.00 \$0.00 \$0.00 \$0.00 \$0.00	Total \$45.20 \$45.20 \$0.00 \$45.20 \$45.20 \$45.20 \$45.20 \$45.20 \$45.20 \$45.20 \$45.20 \$45.20 \$45.20 \$45.20	ees) -